VIASURE

Streptococcus B Real Time PCR Detection Kit

Pathogen and product description

Streptococcus agalactiae, or Group B Streptococcus (GBS) is a normal part of women's vaginal and gastrointestinal tract flora; however, it can give rise to life-threatening infections in some vulnerable hosts including infants, pregnant women and nonpregnant adults with chronic diseases (such us underlying diseases like diabetes and cancer). Moreover, GBS is the main cause of invasive bacterial disease in infants.

VIASURE Streptococcus B Real Time PCR Detection Kit is designed for the diagnosis of

Streptococcus B in clinical samples. After DNA isolation, the identification of Streptococcus B is performed by the amplification of a conserved region of the cfb gene, using specific primers and a fluorescent-labelled probes.

VIASURE Streptococcus B Real Time PCR Detection Kit contains in each well all the components necessary for real time PCR assay (specific primers/probes, dNTPs, buffer, polymerase and retrotranscriptase) in a stabilized format.



Same thermal protocol for all our kits.

Create your own panel



Lyophilised product.
Forget about the cold chain



"Ready & Easy-to-use" kits



Long term stability.

Transport and storage at room temperature



Shelf-life: 24 months (for all our qPCR products)



From 1 up to 96 samples per assay



High sensibility, specificity and reproducibility

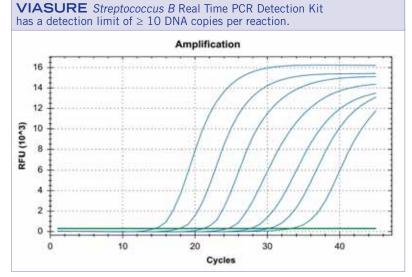


Validated according to ISO 13485 and CE marked



VIASURE

Analytical sensitivity



Dilution series of Streptococcus B (107-101 copies/rxn) template run on the Bio-Rad CFX96 Touch™ Real-Time PCR Detection System (FAM channel).

Components

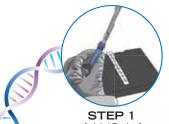
| Reagent/Material | Description | Color | Quantity |
|----------------------------------|--|-------------|------------------------|
| Streptococcus B 8-well strips | A mix of enzymes, primers-probes, buffer, dNTPs, stabilizers and Internal control in stabilized format | White | 6/12 X 8-well strip |
| Streptococcus B 96-well plate | A mix of enzymes, primers-probes, buffer, dNTPs, stabilizers and Internal control in stabilized format | White | 1 plate |
| Rehydration Buffer | Solution to reconstitute the stabilized product | Blue | 1 vial x 1.8 mL |
| Streptococcus B Positive Control | Non-infectious synthetic lyophilized cDNA | Red | 1 vial |
| Negative Control | Non template control | Violet | 1 vial x 1 mL |
| Water RNAse/DNAse free | RNAse/DNAse free water | White | 1 vial x 1 mL |
| Tear-off 8-cap strips | Optical caps for sealing Wells during thermal cycling | Transparent | 6/12 x 8-cap strip |

Kit References

| Reference | Description |
|------------|--|
| VS-GBS106L | VIASURE Streptococcus B Real Time PCR Detection Kit 6 x 8-well strips, low profile |
| VS-GBS106H | VIASURE Streptococcus B Real Time PCR Detection Kit 6 x 8-well strips, high profile |
| VS-GBS112L | VIASURE Streptococcus B Real Time PCR Detection Kit 12 x 8-well strips, low profile |
| VS-GBS112H | VIASURE Streptococcus B Real Time PCR Detection Kit 12 x 8-well strips, high profile |
| VS-GBS113L | VIASURE Streptococcus B Real Time PCR Detection Kit 96-well plate, low profile |
| VS-GBS113H | VIASURE Streptococcus B Real Time PCR Detection Kit 96-well plate, high profile |

Work Flow

One-step rehydration of wells and add your extracted DNA




Add 15 µl of rehydration buffer into each well



STEP 2 Add 5 µl of DNA sample / positive control / negative control



STEP 3 Load the strips into the thermocycler and run the specified protocol



STEP 4 Interpretate results



Real Time PCR Detection Kits • Version GBS-1117EN